#### **Prefatory Note**

The attached document represents the most complete and accurate version available based on original copies culled from the files of the FOMC Secretariat at the Board of Governors of the Federal Reserve System. This electronic document was created through a comprehensive digitization process which included identifying the best-preserved paper copies, scanning those copies, <sup>1</sup> and then making the scanned versions text-searchable. <sup>2</sup> Though a stringent quality assurance process was employed, some imperfections may remain.

Please note that this document may contain occasional gaps in the text. These gaps are the result of a redaction process that removed information obtained on a confidential basis. All redacted passages are exempt from disclosure under applicable provisions of the Freedom of Information Act.

<sup>&</sup>lt;sup>1</sup> In some cases, original copies needed to be photocopied before being scanned into electronic format. All scanned images were deskewed (to remove the effects of printer- and scanner-introduced tilting) and lightly cleaned (to remove dark spots caused by staple holes, hole punches, and other blemishes caused after initial printing).

<sup>&</sup>lt;sup>2</sup> A two-step process was used. An advanced optimal character recognition computer program (OCR) first created electronic text from the document image. Where the OCR results were inconclusive, staff checked and corrected the text as necessary. Please note that the numbers and text in charts and tables were not reliably recognized by the OCR process and were not checked or corrected by staff.

# MONETARY POLICY ALTERNATIVES

Prepared for the Federal Open Market Committee

By the staff Board of Governors of the Federal Reserve System

#### MONETARY POLICY ALTERNATIVES

## Recent Developments

- (1) Growth of the monetary aggregates picked up substantially in April. A surge in transactions balances around mid-month, which pushed M1 to an 18 percent rate of growth, likely was related to a huge volume of tax payments. Nonwithheld tax payments by individuals processed by the Treasury in April and early May were nearly \$25 billion higher than last year, apparently owing to the unusually sizable realization of capital gains late last year in advance of less favorable treatment under the new tax law. Partly reflecting these tax effects, and possibly the redemptions reported at mutual funds as rates rose in early April, M2 accelerated to around a 6 percent annual rate; M3 growth also rose to nearly 6 percent last month accompanying a pickup in bank credit expansion. These growth rates were in line with the Committee's specifications for the March-to-June period of around 6 percent or less, and left the broad aggregates in April just below the lower ends of their annual cones. Liquid deposits ran off at the end of April and in early May as tax payments cleared, reversing much of the previous bulge in Ml, and probably also contributing to the sluggish behavior of M2 that appears in train early this month.
- (2) The nontransactions component of M2 remained weak in April and early May. Some of this may be tax related, reflecting transfers into M1 around mid-April from other accounts in M2 as well as the clearing of tax checks drawn on MMDAs and money market funds. More generally, widening opportunity costs as market interest rates have increased likely have been reducing incentives to hold M2 balances. Growth in the non-M2 portion of M3 was held down by weakness in institution-only money funds as market

KEY MONETARY AGGREGATES (Seasonally adjusted annual rates of growth)

				QIV '86
	Q1	March	April	to April
Money and credit aggregates				
Ml	13.0	3.3	17.9	11.9
M2	6.4	1.8	5•9	5.3
м3	6.5	1.9	5.8	5.4
Domestic nonfinancial debt	11.8	7.9	9.5pe	10.7 <sup>pe</sup>
Bank credit	10.1	3.8	11.9	9.0
Reserve measures				
Nonborrowed reserves <sup>1</sup>	17.3	-0.2	13.6	13.3
Total reserves	16.4	-0.4	23.2	14.6
Monetary base	11.3	2.9	9.8	9.8
Memo: (Millions of dollars)				
Adjustment and seasonal borrowing	297	263	723	<del></del>
Excess reserves	1,065	916	828	

pe--preliminary estimate.

NOTE: Monthly reserve measures, including excess reserves and borrowing, are calculated by prorating averages for 2-week reserve maintenance periods that overlap months. Reserve data incorporate new seasonal factors and adjustments for discontinuities associated with implementation of the Monetary Control Act and other regulatory changes to reserve requirements.

<sup>1.</sup> Includes "other extended credit" from the Federal Reserve.

rates rose. However, commercial banks stepped up their issuance of large CDs in April, as the rise in long-term interest rates shifted some credit demands from capital markets to banks and churning in securities markets apparently generated demands for security loans.

- is estimated at a 9-1/2 percent rate, a little above the reduced pace of the previous two months. Given its ample cash position, the Treasury continued to pay down bills in regular weekly auctions last month, but with coupon offerings maintained, on a seasonally adjusted basis Treasury borrowing strengthened last month. Meanwhile, the upsurge in interest rates prompted state and local governments to cancel or defer many refunding issues, which had accounted for a sizable portion of their debt issuance this year. Business credit growth in the aggregate probably tapered off somewhat, as borrowing was postponed with the rise in bond yields, but in the household sector, debt growth appears to have picked up a little. Bank data suggest that consumer credit strengthened a bit in April, perhaps partly for tax purposes, and mortgage debt growth likely was sustained by previous commitments and by continued takedowns under home equity lines.
- (4) In light of downward pressures on the dollar, the provision of reserves through open market operations was cautious at times through the period, and during the reserve maintenance period ending May 6 the allowance for adjustment and seasonal borrowing used to construct the reserve path was raised from \$300 to \$400 million. Demands for reserves strengthened in April reflecting increases in required reserves associated with the steep rise in transaction accounts near mid-month. In the second half of the month, as the large volume of tax payments cleared, Treasury balances at Reserve Banks rose precipitously, absorbing reserves. Unusual uncertainties in the

projections of required reserves and Treasury balances, as well as occasional shortages of RP collateral, complicated the management of reserves over the intermeeting period. In these circumstances, the federal funds rate spiked to well over 7 percent late in April, before dropping back to around 6-3/4 percent. The reserve shortages and higher funds rate prompted a considerable rise in discount window borrowing to \$689 million in the period ended April 22 and \$1,111 million in the following period. Thus far in the current period, borrowing has averaged \$490 million.

- (5) Most other interest rates also have risen, with long-term rates climbing particularly steeply. International developments -- the escalation of trade tensions between the United States and Japan and the downward pressure on the dollar--raised questions about continuing private demands for dollar assets, the prospects for U.S. inflation, and the response of monetary policy. Bond markets stabilized for a time following announcement of the slight firming in policy and reports of reasonably active foreign participation at the Treasury's mid-quarter auctions. However, market sentiment remained uneasy, and worsened in response to rising commodity prices and the sizable increase in the Producer Price Index. Bond yields generally have risen a little over a percentage point since the last FOMC meeting. Commitment rates for fixed-rate mortgages have risen somewhat more--nearly 1-1/2 percentage points-reflecting increased lender caution in a volatile rate environment. Short-term rates are up threeeighths to three-quarters of a percentage point--including three one-quarter percentage point increases in the prime rate.
- (6) The dollar was under substantial selling pressure in foreign exchange markets for most of the intermeeting period amid continuing tensions in the trade area and persisting doubts as to whether countries would take

steps to correct underlying domestic and international imbalances. The dollar has tended to stabilize recently, in part reflecting actions to firm monetary conditions in the United States and in to ease conditions in Japan, Germany, and the United Kingdom. The differential between rates on 3-month bank liabilities in the United States and in these three countries rose by about 120 basis points in favor of the dollar, while the differential in longer-term instruments rose by more than 160 basis points.

The Desk

purchased \$1.4 billion against yen and \$240 million against marks, split about equally between the System and the Treasury.

#### Policy alternatives

(7) Three alternative specifications for money growth from March to June appear in the table below, along with associated federal funds rate ranges. (More detailed data, including growth rates implied by each alternative from April to June and from the fourth-quarter base of the long-run ranges through June, are presented in the table and charts on the following pages.) Under all the alternatives, M2 is expected to grow sluggishly on average in May and June, reflecting at least in part the reversal of the tax-related buildup and the effects of the recent increases in market rates, leaving this aggregate in June noticeably below the lower bound of its long-run range. M3 expansion through June would be supported by issuance of managed liabilities needed to finance expected bank credit expansion, and this measure would be around the lower bound of its annual range in June. M1 growth, though slowing considerably from the tax-induced surge in April, still would average nearly 10 percent over the first half of the year.

	Alt. A	Alt. B	Alt. C
Growth from March to June			
M2	4-1/2	4	3-1/2
М3	6-1/4	6	5-3/4
Ml	9-1/4	8-1/2	7-3/4
Associated federal funds rate range	3 to 7	4 to 8	5 to 9

(8) Alternative B assumes maintenance of the current \$400 million allowance for adjustment and seasonal borrowing. This is expected to involve some decrease in the federal funds rate from recent levels, which have

# Alternative Levels and Growth Rates for Key Monetary Aggregates

		M2			М3			M1		
	Alt. A	Alt. B	Alt. C	Alt. A	Alt. B	Alt. C	Alt. A	Alt. B	Alt. C	
Levels in billions										
1987-January	2822.0	2822.0	2822.0	3515.3	3515.3	3515.3	737.6	737.6	737.6°	
February	2821.5	2821.5	2821.5	3518.9	3518.9	3518.9	737.2	737.2	737.2	
March	2825.7	2825.7	2825.7	3524.4	3524.4	3524.4	739.2	739.2	739.2	
April	2839.6	2839.6	2839.6	3541.3	3541.3	3541.3	750.2	750.2	750.2	
May	2840.9	2840.4	2839.9	3552.5	3551.9	3551.3	749.9	749.7	749.5	
June	2857.4	2853.9	2850.4	3578.6	3576.8	3575.1	756.2	754.9	753.6	
Monthly Growth Rate										
1987-January	9.5	9.5	9.5	9.1	9.1	9.1	11.7	11.7	11.7	
February	-0.2	-0.2	-0.2	1.2	1.2	1.2	-0.7	-0.7	-0.7	
March	1.8	1.8	1.8	1.9	1.9	1.9	3.3	3.3	3.3	
April	5.9	5.9	5.9	5.8	5.8	5.8	17.9	17.9	17.9	
May	0.5	0.3	0.1	3.8	3.6	3.4	-0.5	-0.8	-1.1	
June	7.0	5.7	4.4	8.8	8.4	8.0	10.1	8.3	6.6	
Quarterly Ave. Grow					-					
1986-Q2	9.4	9.4	9.4	8.7	8.7	8.7	15.5	15.5	15.5	
Q3	10.6	10.6	10.6	9.6	9.6	9.6	16.5	16.5	16.5	
Q4	9.2	9.2	9.2	8.0	8.0	8.0	17.0	17.0	17.0	
1987-Q1	6.4	6.4	6.4	6.5	6.5	6.5	13.0	13.0	13.0	
Q2	3.2	3.0	2.9	4.3	4.2	4.1	7.6	7.4	7.1	
Dec. 86 to June 87	4.1	4.1	4.1	5.1	5.1	5.1	7.0	7.0	7.0	
Mar. 87 to June 87	4.5	4.0	3.5	6.2	6.0	5.8	9.2	8.5	7.8	
Apr. 87 to June 87	3.8	3.0	2.3	6.3	6.0	5.7	4.8	3.8	2.7	
Q4 85 to Q4 86	8.9	8.9	8.9	8.8	8.8	8.8	15.3	15.3	15.3	
Õ4 86 to Õ2 87	4.9	4.8	4.7	5.5	5.4	5.4	10.4	10.3	10.2	
Q4 86 to Mar. 87	5.1	5.1	5.1	5.3	5.3	5.3	10.2	10.2	10.2	
Q4 86 to Apr. 87	5.3	5.3	5.3	5.4	5.4	5.4	11.9	11.9	11.9	
Q4 86 to June 87	4.9	4.6	4.4	5.7	5.6	5.5	9.9	9.6	9.3	

1987 Ranges: 5.5 to 8.5 5.5 to 8.5

ACTUAL AND TARGETED M2

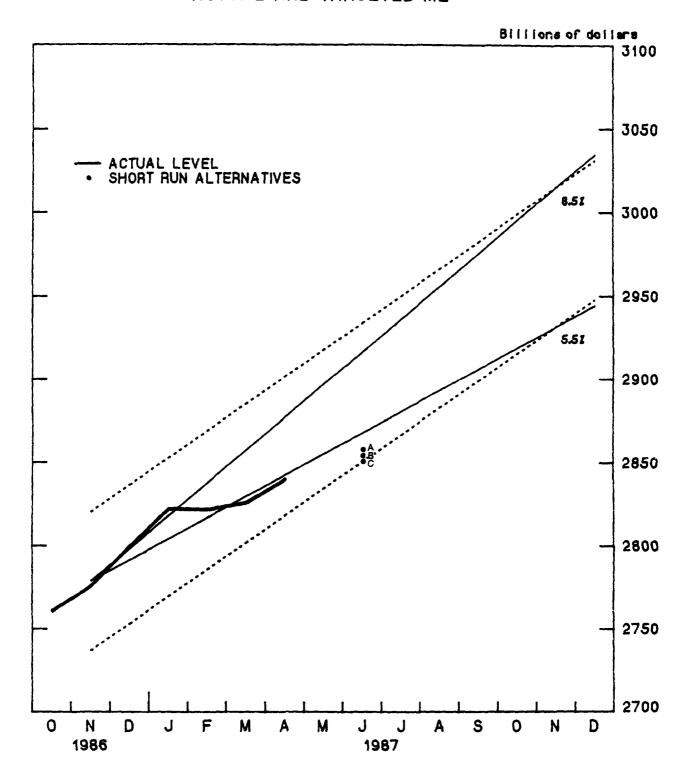
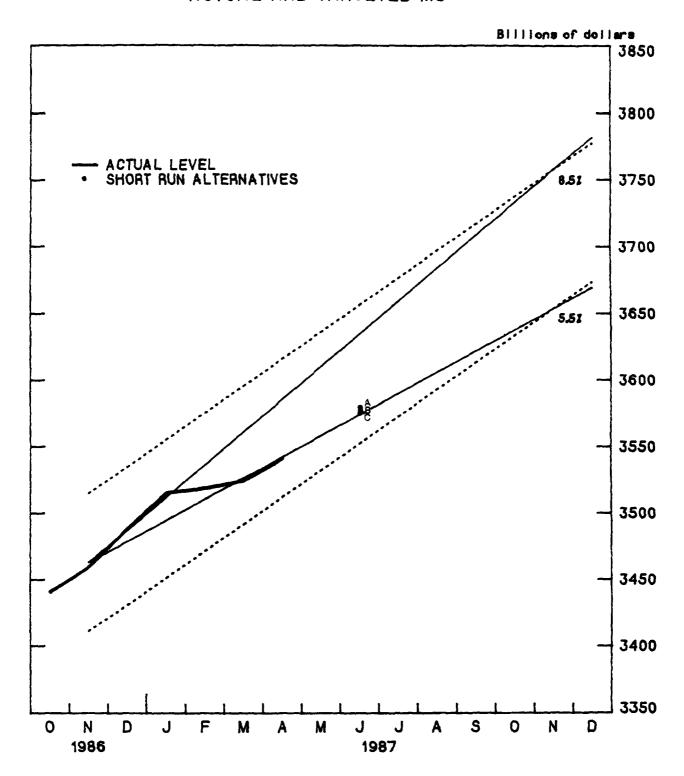
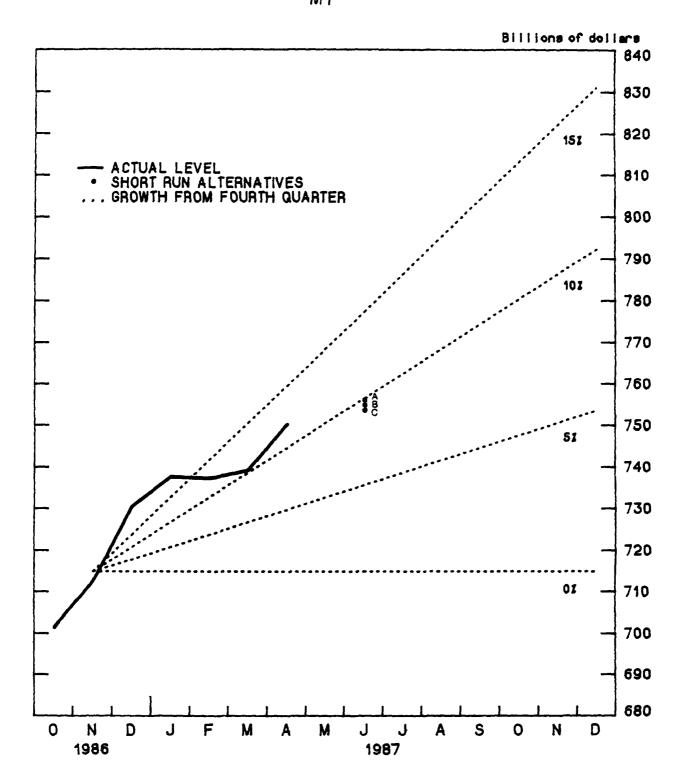
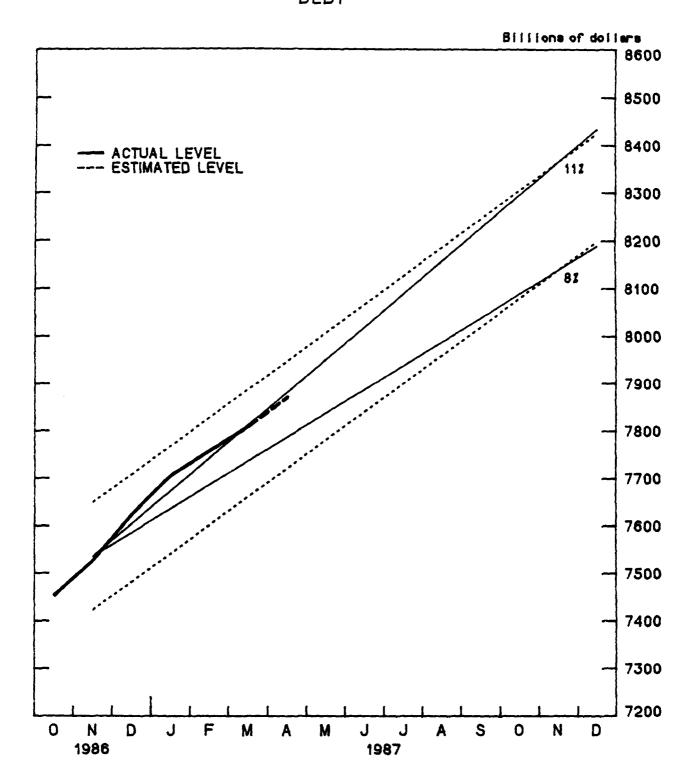


CHART 2
ACTUAL AND TARGETED M3





Chert 4 DEBT



partly reflected market perceptions that the System is, or soon would be, seeking firmer reserve conditions than those assumed in this alternative. Under normal circumstances, attainment of the alternative B borrowing path and its broad perception as the System's operating objective might be associated with the federal funds rate dropping to appreciably below 6-1/2 percent. However, continuation of concerns about the dollar and inflation and related uncertainties about the stance of monetary policy might prevent the funds rate from falling below the 6-1/2 percent area. If the funds rate were to settle around 6-1/2 percent, Treasury bills probably would trade in a 5-3/4 to 6 percent range. The lower level of the funds rate could encourage a decline in rates on other private short-term instruments.

- (9) The slight drop in money market rates expected under this alternative may not be accompanied by an improvement in bond yields. Longer-term markets are likely to remain highly sensitive to the behavior of the dollar on foreign exchange markets and indications of emerging price pressures in the United States. While increases in some price measures should moderate a bit from the elevated rate of earlier months, they are expected to remain considerably in excess of the pace of last year. Moreover, the staff expects the dollar to remain under downward pressure with alternative B, in light of slow progress in the adjustment of nominal external imbalances, arising in part from weak growth in our major trading partners. Under these conditions, markets are likely to continue to anticipate a firming in monetary policy before very long.
- (10) Under alternative B, M2 growth is expected to be held down in May, in part by the unwinding of tax payment effects. Expansion of this aggregate is projected to rebound in June to a 5-3/4 percent rate--roughly in line with the pace that might be expected based on interest rate movements

and projected income growth. But this would still mean rather slow growth over the second quarter and by June this aggregate would have grown a full percentage point below its lower bound. Balances depleted by April tax payments are not likely to be replenished quickly. Rates paid on M2 assets should continue to lag behind recent increases in market rates, although small time deposit rates in some areas of the country are moving up quickly. The velocity of M2 implied by the staff's GNP forecast would rise at a 3 percent annual rate this quarter, compared with a gain less than half that size in the first quarter. While an increase in velocity would be expected with the further rise in the average opportunity cost on M2, under alternative B this increase would be somewhat greater than predicted by most available models of M2 demand. M2 growth in the second quarter apparently is being depressed by special factors, perhaps related to a drawdown of balances accumulated late in 1986 when capital gains were realized, and to shifting preferences for financing consumer purchases out of liquid assets rather than with credit.

June under alternative B, keeping this aggregate near the lower end of its long-run range. Expansion of M3 should be sustained by an anticipated pickup in net issuance of large time deposits and other managed liabilities to support asset growth at depository institutions. However, M3 growth may be held down by increased borrowing by banks from their foreign branches, especially if foreign central banks continue to intervene heavily and place the proceeds in the Euromarkets. Business borrowing at commercial banks, which already has accelerated so far this quarter in response to higher costs of longer-term corporate financing, is expected to continue strong. Some bounce-back of thrift asset expansion from the depressed first-quarter pace

is anticipated in the second quarter, in part as higher mortgage rates boost originations of ARMs, which are much less likely than fixed rate mortgages to be sold into pools. Expansion of all credit to nonfinancial sectors, in markets as well as through depositories, is expected to continue at around a 10 percent rate over May and June, placing the debt aggregate just below the upper end of its monitoring range.

- May, Ml likely will be flat in May on a monthly average basis before rebounding in June to around an 8 percent annual rate under alternative B. June growth would represent a moderation from the average pace since the fourth quarter of last year, in response to the upward movement of market interest rates. There is some chance that the deceleration could be even more marked, should depositors be particularly sensitive to widening spreads between rates on small time deposits and OCDs. Under alternative B, quarterly average growth for Ml, at 7-1/2 percent, still would slightly exceed projected GNP expansion, implying a decline in Ml velocity for the tenth straight quarter.
- \$600 million, in the borrowing allowance used to construct reserve paths, or a rise in the discount rate of one-half percentage point. With the market already anticipating some firming of policy, any increase in the federal funds and other market rates under this alternative might be relatively muted, although a discount rate increase could have a more sizable, temporary impact on very short-term rates. Federal funds might settle into a 6-3/4 to 7 percent range, and bill rates might rise to around 6-1/4 percent or a little higher. Any upward adjustment of Treasury bond yields probably also would be comparatively small, as this policy action would tend to temper bearishness about the dollar in exchange markets, especially if it were

accompanied by further easing moves abroad, and relieve some anxieties about the outlook for U.S. inflation. Quality spreads could widen some, however, if the higher rates were seen as raising the odds on a weak economic performance, or were to intensify concerns about the international debt situation. An additional increase in the prime rate seems likely under this alternative.

- assets implied by alternative C would further depress demands for core deposits, with M2 growth from April to June likely slowing to a 2-1/4 percent pace. Growth at this rate would leave M2 at the lower end of the parallel band associated with its longer-run range. The implied expansion—of around 7 percent—in the second half of the year needed to attain the lower end of the long-run range would seem to require a considerable easing of policy later in the year. Transactions deposits would be especially affected by an upward movement of market rates, which would substantially boost opportunity costs on NOW accounts and constrain demand deposit growth partly because compensating balance requirements were reduced. M3 growth would be expected to remain at about its April pace as bank credit growth stayed strong, placing this aggregate at the lower bound of its long-run range in June.
- (15) Alternative A, which assumes a reduction of borrowing at the discount window to \$200 million, would induce the federal funds rate to drop back over time, probably to below 6 percent. The easing of reserve pressures would tend to boost M2 growth in June to a 7 percent annual rate, thereby limiting, though not preventing, a widening by June of the shortfall of M2 relative to the 5-1/2 percent lower bound of its annual range. Lower interest rates and stronger nominal income growth than in the staff greenbook forecast would be expected to boost M2 demand in the second half of the year, providing greater assurance that this aggregate would grow within its range for the

year. The specified growth of M3 over these two months, at 6-1/4 percent, would move this aggregate in June to just above the lower bound of its range. M1 under this policy alternative would be expected to grow at only a 4-3/4 percent average rate over the last two months of this quarter, but its June pace of 10 percent would be more suggestive of its underlying momentum entering the remainder of the year.

(16) Under alternative A, short-term interest rates would retrace their recent increases. Unless it were accompanied by substantial easing moves abroad, the exchange value of the dollar would move sharply downward, heightening inflation concerns. Under these conditions bond yields would be unlikely to decline much, if at all.

## Directive language

(17) Two variants of draft language for the operational paragraph are shown below. In both variants, alternative language shown in brackets at the end of the first sentence would take account of the difference between the actual reserve pressures in recent weeks and those specified in the reserve paths. The first variant then follows the format of the March 31 directive which placed particular emphasis on the behavior of the dollar in foreign exchange markets in guiding any intermeeting reserve adjustments. The language in the second set of brackets would allow for easing as well as firming over the intermeeting period should the Committee not want to rule out this possibility. Given the recent behavior of prices, the Committee may wish to consider whether to substitute wording like "indications of inflationary pressures", shown in the third set of brackets, for the current "progress against inflation."

Variant II returns to a structure more like that used prior to March 31, placing greater emphasis on monetary growth in guiding possible intermeeting reserve adjustments. However, this variant also would retain "developments in foreign exchange markets" as a key factor that could call for an adjustment in reserve pressures during the intermeeting period.

#### OPERATIONAL PARAGRAPH

#### Variant I

In the implementation of policy for the immediate future, the Committee seeks to DECREASE SOMEWHAT (Alt. A)/maintain (Alt. B)/
INCREASE SOMEWHAT (Alt. C) the existing degree of pressure on reserve positions [THE DEGREE OF RESERVE PRESSURE SOUGHT IN RECENT WEEKS]. Somewhat/SLIGHTLY greater reserve restraint might/WOULD [,OR SOMEWHAT/SLIGHTLY LESSER RESERVE RESTRAINT MIGHT/WOULD,] be

acceptable depending on developments in foreign exchange markets, taking into account the behavior of the aggregates, the strength of the business expansion, progress against inflation [INDICATIONS OF INFLATIONARY PRESSURES], and conditions in credit markets.

This approach is expected to be consistent with growth in M2 and M3 over the period from March through June at annual rates of around 6 \_\_\_ AND \_\_\_ percent er-less, RESPECTIVELY. Growth in M1 is expected to remain SLOW substantially OVER THE BALANCE OF THE SECOND QUARTER below its-pace-in-1986. The Chairman may call for Committee consultation if it appears to the Manager for Domestic Operations that reserve conditions during the period before the next meeting are likely to be associated with a federal funds rate persistently outside a range of 4-te-8 \_\_\_ TO \_\_ percent.

#### Variant II

In the implementation of policy for the immediate future, the Committee seeks to DECREASE SOMEWHAT (Alt. A)/maintain (Alt. B)/INCREASE SOMEWHAT (Alt. C) the existing degree of pressure on reserve positions [THE DEGREE OF RESERVE PRESSURE SOUGHT IN RECENT WEEKS]. THIS ACTION IS EXPECTED TO BE CONSISTENT WITH GROWTH IN M2 AND M3 OVER THE PERIOD FROM MARCH THROUGH JUNE AT ANNUAL RATES OF ABOUT \_\_\_\_ AND \_\_\_ PERCENT, RESPECTIVELY. GROWTH IN M1 IS EXPECTED TO SLOW SUBSTANTIALLY OVER THE BALANCE OF THE SECOND QUARTER. SOMEWHAT/SLIGHTLY GREATER RESERVE RESTRAINT MIGHT/WOULD, OR SOMEWHAT/SLIGHTLY LESSER RESERVE RESTRAINT MIGHT/WOULD, BE ACCEPTABLE DEPENDING ON THE BEHAVIOR OF THE MONETARY AGGREGATES AS WELL AS DEVELOPMENTS

IN FOREIGN EXCHANGE MARKETS, WHILE ALSO TAKING ACCOUNT OF THE STRENGTH OF THE BUSINESS EXPANSION, INDICATIONS OF INFLATIONARY PRESSURES, AND CONDITIONS IN CREDIT MARKETS. Somewhat-greater reserve-restraint-might-be-acceptable-depending-on-developments in-foreign-exchange-markets,-taking-into-account-the-behavior-of the-aggregates,-the-strength-of-the-business-expansion,-progress against-inflation,-and-conditions-in-credit-markets.—This-approach is-expected-to-be-consistent-with-growth-in-M2-and-M3-ower-the period-from-March-through-June-at-annual-rates-of-around-6-percent or-less,-Growth-in-M1-is-expected-to-remain-substantially-below its-pace-in-1986. The Chairman may call for Committee consultation if it appears to the Manager for Domestic Operations that reserve conditions during the period before the next meeting are likely to be associated with a federal funds rate persistently outside a range of \_\_\_ TO \_\_\_ percent.

#### Selected Interest Rates

Percent

May 18, 1987

3-month 2 7.21 5.09 5.84 5.33 6.15 6.21 5.83 5.53 5.53 5.53 5.53 5.53 5.55 5.53 5.55 5.55 5.55 5.55 5.55 5.55	3-month 2 7.21 5.09 5.84 5.33 6.15 6.21 5.83 5.53 5.21 5.18 5.35 5.53 5.43 5.59 5.59 5.59	7.30 5.16  6.02 5.36  6.19 6.27 5.86 5.55 5.35 5.26 5.41 5.55 5.44 5.59 5.60 5.90		CDe secondary market 3-month 5  7.94 5.47 6.85 5.63 6.65 6.73 6.37 5.92 5.71 5.69 5.76 6.04 5.87 6.10 6.17	comm. paper 1-month 6 7.91 5.60 6.76 5.88 6.72 6.79 6.42 6.02 5.74 5.84 6.63 5.95 6.12	money market mutual fund 7 7.21 5.17 6.19 5.28 6.22 6.18 6.02 5.74 5.34 5.22 5.21 5.45 5.50	bank prime loan 8 9.50 7.50 8.00 7.50 8.50 8.50 8.16 7.90 7.50 7.50		10-year 10-yea		corporate A utility recently offered 12 10.83 9.03 9.96 8.79 9.50 9.65 9.57 9.51 9.56 9.48	municipal Bond Buyer 13 8.72 7.15 8.28 6.92 7.92 8.30 7.95 7.59	secondary market fixed-rate 14 10.97 9.31 10.73 8.97 10.11 10.45 10.18 9.82	primary fixed-rate 15  10.99 9.30  10.52 9.07  10.14 10.68 10.51 10.20	
3-month 2 7.21 5.09 5.84 5.33 6.15 6.21 5.83 5.53 5.21 5.18 5.35 5.53 5.43 5.59	3-month 2 7.21 5.09 5.84 5.33 6.15 6.21 5.83 5.53 5.21 5.18 5.35 5.53 5.43 5.59 5.59 5.59	6-month 3 7, 30 5, 16 6, 02 5, 36 6, 19 6, 27 5, 86 5, 55 5, 35 5, 26 5, 41 5, 55 5, 44 5, 59 5, 60	7.35 5.32 6.41 5.40 6.25 6.32 5.90 5.60 5.45 5.45 5.46 5.55 5.46 5.63	market 3-month 5 7.94 5.47 6.85 5.83 6.65 6.73 6.37 5.92 5.71 5.69 5.76 6.04 5.87 6.10	paper 1-month 6 7.91 5.60 6.76 5.88 6.72 6.79 6.42 6.02 5.74 5.74 5.84 6.63 5.95	mutual fund 7 7.21 5.17 6.19 5.28 6.22 6.18 6.02 5.74 5.34 5.22 5.21 5.45	8 9.50 7.50 8.00 7.50 8.50 8.50 8.16 7.90 7.50 7.50	3.year 9 8.60 6.24 7.90 6.37 7.27 7.41 6.86 6.49 6.62 6.56	10-year 10 9 38 7.02 8.52 7.03 7.71 7.80 7.30 7.45	30-year 11 9.52 7.16 8.69 7.34 7.52 7.57 7.27 7.33 7.62	recently offered 12 10.83 9.03 9.96 8.79 9.50 9.65 9.57 9.51 9.56	Bond Buyer 13 8.72 7.15 8.28 6.92 7.92 8.30 7.95 7.59	market fixed-rate 14 10.97 9.31 10.73 8.97 10.11 10.45 10.18 9.82	fixed-rate 15 10.99 9.30 10.52 9.07	9.09 7.62 7.87 7.47 8.54 8.60 8.52
7.21 5.09 5.84 5.33 6.15 6.21 5.83 5.53 5.21 5.15 5.35 5.53 5.53 5.53	7.21 5.09 5.84 5.33 6.15 6.21 5.83 5.53 5.21 5.18 5.35 5.35 5.35 5.43 5.59 5.59	3 7.30 5.16 6.02 5.36 6.19 6.27 5.86 5.55 5.35 5.41 5.55 5.41 5.55 5.44 5.59 5.60	7.35 5.32 6.41 5.40 6.25 6.32 5.90 5.60 5.45 5.48 5.55 5.46 5.63	3-month 5 7.94 5.47 6.85 5.83 6.65 6.73 6.37 5.92 5.71 5.69 5.76 6.04 5.87 6.10	1-month 6 7.91 5.60 6.76 5.88 6.72 6.79 6.42 6.02 5.74 5.74 5.84 6.63 5.95	fund 7 7.21 5.17 6.19 5.28 6.22 6.18 6.02 5.74 5.34 5.22 5.21 5.45	8 9.50 7.50 8.00 7.50 8.50 8.50 8.16 7.90 7.50 7.50	3-year 9 8.60 6.24 7.90 6.37 7.27 7.41 6.86 6.49 6.62 6.56	10-year 10 10 9 38 7.02 8.52 7.03 7.71 7.80 7.30 7.45	30-year 11 9.52 7.16 8.69 7.34 7.52 7.57 7.27 7.33 7.62	12 10.83 9.03 9.96 8.79 9.50 9.65 9.57 9.51 9.56	8.72 7.15 8.28 6.92 7.92 8.30 7.95 7.59	10.97 9.31 10.73 8.97 10.11 10.45 10.18 9.82	fixed-rate 15 10.99 9.30 10.52 9.07	9.09 7.62 7.87 7.47 8.54 8.60 8.52
7.21 5.09 5.84 5.33 6.15 6.21 5.83 5.53 5.21 5.15 5.35 5.53 5.53 5.53	7.21 5.09 5.84 5.33 6.15 6.21 5.83 5.53 5.21 5.18 5.35 5.35 5.35 5.43 5.59 5.59	3 7.30 5.16 6.02 5.36 6.19 6.27 5.86 5.55 5.35 5.41 5.55 5.41 5.55 5.44 5.59 5.60	7.35 5.32 6.41 5.40 6.25 6.32 5.90 5.60 5.45 5.48 5.55 5.46 5.63	5.47 6.85 5.83 6.65 6.73 6.37 5.92 5.71 5.69 5.76 6.04 5.87 6.10	7.91 5.60 6.76 5.88 6.72 6.79 6.42 6.02 5.74 5.74 5.84 6.63 5.95	7 7.21 5.17 6.19 5.28 6.22 6.18 6.02 5.74 5.34 5.22 5.21 5.45	9.50 7.50 8.00 7.50 8.50 8.50 8.16 7.90 7.50 7.50	8.60 6.24 7.90 6.37 7.27 7.41 6.86 6.49 6.62 6.56	9 38 7.02 8.52 7.03 7.71 7.80 7.30 7.17 7.45	7.52 7.16 8.69 7.34 7.52 7.57 7.27 7.33 7.62	12 10-83 9.03 9.96 8.79 9.50 9.65 9.57 9.51 9.56	13 8.72 7.15 8.28 6.92 7.92 8.30 7.95 7.59	14 10.97 9.31 10.73 8.97 10.11 10.45 10.18 9.82	15 10.99 9.30 10.52 9.07 10.14 10.68 10.51	7.62 7.62 7.87 7.47 8.54 8.60 8.52
7,21 5,09 5,84 5,33 6,15 6,21 5,83 5,53 5,52 5,18 5,35 5,53 5,53 5,59 5,59	7,21 5,09 5,84 5,33 6,15 6,21 5,83 5,53 5,53 5,53 5,53 5,53 5,53 5,53	7.30 5.16 6.02 5.36 6.19 6.27 5.86 5.55 5.26 5.41 5.55 5.44 5.59	7.35 5.32 6.41 5.40 6.25 6.32 5.90 5.60 5.45 5.41 5.48 5.55 5.46 5.63	7.94 5.47 6.85 5.83 6.65 6.73 6.37 5.92 5.71 5.69 5.76 6.04 5.87 6.10	7.91 5.60 6.76 5.88 6.72 6.79 6.42 6.02 5.74 5.74 5.84 6.63 5.95	7.21 5.17 6.19 5.28 6.22 6.18 6.02 5.74 5.34 5.22 5.21 5.45	9.50 7.50 8.00 7.50 8.50 8.50 8.16 7.90 7.50 7.50	8.60 6.24 7.90 6.37 7.27 7.41 6.86 6.49 6.62 6.56	9.38 7.02 8.52 7.03 7.71 7.80 7.30 7.17 7.45	9.52 7.16 8.69 7.34 7.52 7.57 7.27 7.33 7.62	10.83 9.03 9.96 8.79 9.50 9.65 9.57 9.51 9.56	8.72 7.15 8.28 6.92 7.92 8.30 7.95 7.59	10.97 9.31 10.73 8.97 10.11 10.45 10.18 9.82	10.99 9.30 10.52 9.07 10.14 10.68 10.51	9.09 7.62 7.87 7.47 8.54 8.60 8.52
5.09 5.84 5.33 6.15 6.21 5.83 5.53 5.51 5.18 5.35 5.53 5.43 5.53	5.09 5.84 5.33 6.15 6.21 5.83 5.53 5.21 5.18 5.35 5.35 5.43 5.59 5.59	5.16 6.02 5.36 6.19 6.27 5.86 5.55 5.35 5.26 5.41 5.55 5.44 5.59	5.32 6.41 5.40 6.25 6.32 5.90 5.60 5.45 5.41 5.48 5.55 5.46 5.63	5.47 6.85 5.83 6.65 6.73 6.37 5.92 5.71 5.69 5.76 6.04 5.87 6.10	6.76 5.88 6.72 6.79 6.42 6.02 5.74 5.74 5.84 6.63 5.95	5.17 6.19 5.28 6.22 6.18 6.02 5.74 5.34 5.22 5.21 5.45	7.50 8.00 7.50 8.50 8.50 8.16 7.90 7.50 7.50	7.27 7.41 6.86 6.49 6.62 6.56	7.02 8.52 7.03 7.71 7.80 7.30 7.17 7.45	7.16 8.69 7.34 7.52 7.57 7.27 7.33 7.62	9.03 9.96 8.79 9.50 9.65 9.57 9.51 9.56	7.15 8.28 6.92 7.92 8.30 7.95 7.59	9.31 10.73 8.97 10.11 10.45 10.18 9.82	9.30 10.52 9.07 10.14 10.68 10.51	7.62 7.87 7.47 8.54 8.60 8.52
5.09 5.84 5.33 6.15 6.21 5.83 5.53 5.51 5.18 5.35 5.53 5.43 5.53	5.09 5.84 5.33 6.15 6.21 5.83 5.53 5.21 5.18 5.35 5.35 5.43 5.59 5.59	5.16 6.02 5.36 6.19 6.27 5.86 5.55 5.35 5.26 5.41 5.55 5.44 5.59	5.32 6.41 5.40 6.25 6.32 5.90 5.60 5.45 5.41 5.48 5.55 5.46 5.63	5.47 6.85 5.83 6.65 6.73 6.37 5.92 5.71 5.69 5.76 6.04 5.87 6.10	6.76 5.88 6.72 6.79 6.42 6.02 5.74 5.74 5.84 6.63 5.95	6.19 5.28 6.22 6.18 6.02 5.74 5.34 5.22 5.21	8.00 7.50 8.50 8.50 8.16 7.90 7.50 7.50	7.27 7.41 6.86 6.49 6.62 6.56	7.02 8.52 7.03 7.71 7.80 7.30 7.17 7.45	7.16 8.69 7.34 7.52 7.57 7.27 7.33 7.62	9.03 9.96 8.79 9.50 9.65 9.57 9.51 9.56	7.15 8.28 6.92 7.92 8.30 7.95 7.59	9.31 10.73 8.97 10.11 10.45 10.18 9.82	9.30 10.52 9.07 10.14 10.68 10.51	7.62 7.87 7.47 8.54 8.60 8.52
5,84 5,33 6,15 6,21 5,83 5,52 5,18 5,35 5,53 5,53 5,59	5.84 5.33 6.15 6.21 5.83 5.53 5.21 5.18 5.35 5.35 5.43 5.53 5.53	6.02 5.36 6.19 6.27 5.86 5.55 5.35 5.26 5.41 5.55 5.44 5.59	6.41 5.40 6.25 6.32 5.90 5.60 5.45 5.41 5.48 5.55 5.46 5.63	6.85 5.63 6.65 6.73 6.37 5.92 5.71 5.69 5.76 6.04 5.87 6.10	6.76 5.88 6.72 6.79 6.02 5.74 5.74 5.84 6.63 5.95	6.19 5.28 6.22 6.18 6.02 5.74 5.34 5.22 5.21	7.50 8.50 8.50 8.16 7.90 7.50 7.50 7.50	7.90 6.37 7.27 7.41 6.86 6.49 6.62 6.56	8.52 7.03 7.71 7.80 7.30 7.17 7.45	8.69 7.34 7.52 7.57 7.27 7.33 7.62	9.96 8.79 9.50 9.65 9.57 9.51 9.56	8.28 6.92 7.92 8.30 7.95 7.59	10.73 8.97 10.11 10.45 10.18 9.82	10.52 9.07 10.14 10.68 10.51	7.87 7.47 8.54 8.60 8.52
6.15 6.21 5.83 5.53 5.21 5.18 5.35 5.53 5.53 5.59 5.59	5.33 6.15 6.21 5.83 5.53 5.18 5.35 5.35 5.43 5.59 5.59	5.36 6.19 6.27 5.86 5.55 5.26 5.41 5.55 5.44 5.59	5.40 6.25 6.32 5.90 5.60 5.45 5.41 5.48 5.55 5.46 5.63	6.65 6.73 6.37 5.92 5.71 5.69 5.76 6.04 5.87 6.10	6.72 6.79 6.42 6.02 5.74 5.74 5.84 6.63 5.95	5.28 6.22 6.18 6.02 5.74 5.34 5.22 5.21 5.45	7.50 8.50 8.50 8.16 7.90 7.50 7.50 7.50	7.27 7.41 6.86 6.49 6.62 6.56	7.03 7.71 7.80 7.30 7.17 7.45	7.34 7.52 7.57 7.27 7.33 7.62	9.50 9.65 9.57 9.51 9.56	7.92 8.30 7.95 7.59	8.97 10.11 10.45 10.18 9.82	9.07 10.14 10.68 10.51	7.47 8.54 8.60 8.52
6.15 6.21 5.83 5.53 5.21 5.18 5.35 5.53 5.53 5.59	6.15 6.21 5.83 5.53 5.21 5.18 5.35 5.53 5.43 5.59	6.19 6.27 5.86 5.55 5.35 5.26 5.41 5.55 5.44 5.59	6.25 6.32 5.90 5.60 5.45 5.41 5.48 5.55 5.46 5.63	6.65 6.73 6.37 5.92 5.71 5.69 5.76 6.04 5.87 6.10	6.72 6.79 6.42 6.02 5.74 5.84 6.63	6.22 6.18 6.02 5.74 5.34 5.22 5.21	8.50 8.50 8.16 7.90 7.50 7.50	7.27 7.41 6.86 6.49 6.62 6.56	7.71 7.80 7.30 7.17 7.45	7,52 7,57 7,27 7,33 7,62	9.50 9.65 9.57 9.51 9.56	7.92 8.30 7.95 7.59	10.11 10.45 10.18 9.82	10.14 10.68 10.51	8.54 8.60 8.52
6,21 5,83 5,53 5,21 5,18 5,35 5,53 5,43 5,59 5,59	6,21 5,83 5,53 5,21 5,18 5,35 5,35 5,43 5,59 5,59	6.27 5.86 5.55 5.35 5.26 5.41 5.55 5.44 5.59 5.60	6.32 5.90 5.60 5.45 5.41 5.48 5.55 5.46 5.63 5.68	6.73 6.37 5.92 5.71 5.69 5.76 6.04 5.87 6.10	6.79 6.42 6.02 5.74 5.74 5.84 6.63 5.95	6.18 6.02 5.74 5.34 5.22 5.21 5.45	8.50 8.16 7.90 7.50 7.50 7.50	7.41 6.86 6.49 6.62 6.56	7.80 7.30 7.17 7.45	7.57 7.27 7.33 7.62	9.65 9.57 9.51 9.56	8.30 7.95 7.59	10.45 10.18 9.82	10.68 10.51	8.60 8.52
6,21 5,83 5,53 5,21 5,18 5,35 5,53 5,43 5,59 5,59	6,21 5,83 5,53 5,21 5,18 5,35 5,35 5,43 5,59 5,59	6.27 5.86 5.55 5.35 5.26 5.41 5.55 5.44 5.59 5.60	6.32 5.90 5.60 5.45 5.41 5.48 5.55 5.46 5.63 5.68	6.73 6.37 5.92 5.71 5.69 5.76 6.04 5.87 6.10	6.79 6.42 6.02 5.74 5.74 5.84 6.63 5.95	6.18 6.02 5.74 5.34 5.22 5.21 5.45	8.50 8.16 7.90 7.50 7.50 7.50	7.41 6.86 6.49 6.62 6.56	7.80 7.30 7.17 7.45	7.57 7.27 7.33 7.62	9.65 9.57 9.51 9.56	8.30 7.95 7.59	10.45 10.18 9.82	10.68 10.51	8.60 8.52
6,21 5,83 5,53 5,21 5,18 5,35 5,53 5,43 5,59 5,59	6,21 5,83 5,53 5,21 5,18 5,35 5,35 5,43 5,59 5,59	6.27 5.86 5.55 5.35 5.26 5.41 5.55 5.44 5.59 5.60	6.32 5.90 5.60 5.45 5.41 5.48 5.55 5.46 5.63 5.68	6.73 6.37 5.92 5.71 5.69 5.76 6.04 5.87 6.10	6.79 6.42 6.02 5.74 5.74 5.84 6.63 5.95	6.18 6.02 5.74 5.34 5.22 5.21 5.45	8.50 8.16 7.90 7.50 7.50 7.50	7.41 6.86 6.49 6.62 6.56	7.80 7.30 7.17 7.45	7.57 7.27 7.33 7.62	9.65 9.57 9.51 9.56	8.30 7.95 7.59	10.45 10.18 9.82	10.68 10.51	8.60 8.52
5.83 5.53 5.21 5.18 5.35 5.53 5.43 5.59 5.59	5.83 5.53 5.21 5.18 5.35 5.53 5.43 5.59 5.59	5.86 5.55 5.35 5.26 5.41 5.55 5.44 5.59 5.60	5.90 5.60 5.45 5.41 5.48 5.55 5.46 5.63 5.68	6.37 5.92 5.71 5.69 5.76 6.04 5.87 6.10	6.42 6.02 5.74 5.74 5.84 6.63 5.95	6.02 5.74 5.34 5.22 5.21 5.45	8.16 7.90 7.50 7.50 7.50	6.86 6.49 6.62 6.56	7.30 7.17 7.45	7.27 7.33 7.62	9.57 9.51 9.56	7.95 7.59	10.18 9.82	10.51	8.52
5.53 5.21 5.18 5.35 5.53 5.43 5.59 5.59	5,53 5,21 5,18 5,35 5,53 5,43 5,59 5,59	5.55 5.35 5.26 5.41 5.55 5.44 5.59 5.60	5.60 5.45 5.41 5.48 5.55 5.46 5.63 5.68	5.92 5.71 5.69 5.76 6.04 5.87 6.10	6.02 5.74 5.74 5.84 6.63 5.95	5.74 5.34 5.22 5.21 5.45	7.90 7.50 7.50 7.50	6.49 6.62 6.56	7.17 7.45	7.33 7.62	9.51 9.56	7.59	9.82		
5.21 5.18 5.35 5.53 5.43 5.59 5.59	5, 21 5, 18 5, 35 5, 53 5, 43 5, 59 5, 59	5.35 5.26 5.41 5.55 5.44 5.59 5.60	5.45 5.41 5.48 5.55 5.46 5.63 5.68	5.71 5.69 5.76 6.04 5.87 6.10	5.74 5.74 5.84 6.63 5.95	5.34 5.22 5.21 5.45	7.50 7.50 7.50	6.62 6.56	7.45	7.62	9.56			10.20	
5, 18 5, 35 5, 53 5, 43 5, 59 5, 59	5.18 5.35 5.53 5.43 5.59 5.59	5.26 5.41 5.55 5.44 5.59 5.60	5.41 5.48 5.55 5.46 5.63 5.68	5.69 5.76 6.04 5.87 6.10	5.74 5.84 6.63 5.95	5.22 5.21 5.45	7.50 7.50	6.56						10 01	
5,35 5,53 5,43 5,59 5,59	5,35 5,53 5,43 5,59 5,59	5.41 5.55 5.44 5.59 5.60	5.48 5.55 5.46 5.63 5.68	5.76 6.04 5.87 6.10	5.84 6.63 5.95	5.21 5.45	7.50		/.43	/./U			9.98	10.01	8.20
5.53 5.43 5.59 5.59	5.53 5.43 5.59 5.59	5.55 5.44 5.59 5.60	5.55 5.46 5.63 5.68	6.04 5.87 6.10	6.63 5.95	5.45						7.47	9.82	9.97	8.06
5,43 5,59 5,59	5,43 5,59 5,59	5.44 5.59 5.60	5.46 5.63 5.68	5.87 6.10	5.95				7.25	7.52	9.31	7.23	9.56	9.70	7.90
5.59 5.59	5.59 5.59	5.59 5.60	5.63 5.68	6.10		3.30	7.50	6.43	7.11	7.37	9.08	7.23	9.34	9.31	7.68
5,59	5,59	5.60	5.68		6.12		7,50	6.41	7.08	7.39	8.92	6.99	9.15	9.23	7.62
				6.17		5.32	7.50	6.56	7.25	7.54	8.82	7.03	9.04	9.12	7.56
5.64	5,64	5.90	6.09		6.22	5.32	7.50	6.58	7.25	7.55	8.84	7.03	10.0	9.08	7.54
			0.03	6.52	6.39		7.75	7.32	8.02	8.25	9.51	7.87	10.05	9.83	7.58
								ļ							
5,58	5.58	5.57	5.57	5.94	6.00	5.31	7.50	6.51	7.20	7,50	8.80	6.98	9.02	9.1 ĺ	7.58
5,73		5.73	5.67	6.05	6.11	5.28	7.50	6.60	7.27	7.54	8.88	7.09	9.09	9.12	7.57
5.67		5.69	5.71	6.23	6.26	5,34	7.50	6.62	7.31	7,60	8.80	7.05	9.04	9.14	7.57
5.44		5.43	5.56	6.12	6.09	5.36	7.50	6.52	7.22	7.52	8.79	7.01	9.02	9.10	7.52
J. <del></del> -	3.44	2.43	3.30	****				(			••••	7.00	,	,	
5.49	5.49	5.48	5.58	6.10	6.11	5.34	7.50	6.51	7.18	7.48	8.80	6.92	9.07	9.08	7.54
5.63		5.63	5.69	6.13	6.16	5.35	7.50	6.56	7.22	7.51	8.83	7.02	9.01	9.09	7.55
5.61		5.59	5.67	6.16	6.21	5.39	7.50	6.54	7.21	7.51	8.86	7.08	8.98	9.08	7.55
5.56		5.57	5.66	6.19	6.25	5.39	7,50	6.58	7.24	7.55	8.91	7.11	8.99	9.07	7.53
3.30	3.30	3.31	3.00	0.17	0.43	3.32	,,,,,	0.50	7.24	****	0.7.	****	0.,,	7.07	,,,,
5.60	5.60	5.70	5.79	6.28	6.34	5.44	7.54	6.77	7.44	7.75	9.07	7.26	9.55	9.26	7.47
5.50		5.70	5.77	6.26	6.21	5.44	7.75	6.88	7.59	7.89	9.33	7.54	10.08	9.43	7,52
5.84		5.99	6.16	6.56	6.43	5.45	7.75	7,32	8.04	8.25	9.52	8.28	10.07	10.27	7.67
5.51		5.92	6.14	6.53	6.39	5.52	7.75	7.41	8.17	8.36	9.96	8.16	10.51	10.37	7.66
5.71		6.02	6.34	6.71	6.49	5.51	1.75	7.72	8.37	8.57	9.90	8.13	10.38	10.47	7,70
	5 (0	6 07	4 35	4 95	6 72	5.62	7.96	7.80	R 47	8.63	9.87	8 20	10 30	10 52	7.85
															7.87
2.3/	2.3/	3.64	0.41	0.00	0.70	3.73	0.00	7.30	0.32	0.03	10.10	0,20	10.73	10.40	1.01
							n	<u>.</u>							
5.53	5.73							1							
5.73	5.95	6.25	6.78	6.99	6.83		8.25	8.21p	8.81p	8.92p					
5.73															
		5.73	5.57 5.84 5.53 5.85 5.73 5.96	5.57 5.84 6.41 5.53 5.85 6.35 5.73 5.96 6.55	5.57 5.84 6.41 6.85 5.53 5.85 6.35 6.82 5.73 5.96 6.55 6.89	5.57 5.84 6.41 6.85 6.76 5.53 5.85 6.35 6.82 6.75 5.73 5.96 6.55 6.89 6.80	5.57 5.84 6.41 6.85 6.76 5.75 5.53 5.85 6.35 6.82 6.75 5.73 5.96 6.55 6.89 6.80	5.57 5.84 6.41 6.85 6.76 5.75 8.00 5.53 5.85 6.35 6.82 6.75 8.00 5.73 5.96 6.55 6.89 6.80 8.00	5.57 5.84 6.41 6.85 6.76 5.75 8.00 7.90  5.53 5.85 6.35 6.82 6.75 8.00 7.81 5.73 5.96 6.55 6.89 6.80 8.00 7.95	5.57 5.84 6.41 6.85 6.76 5.75 8.00 7.90 8.52 5.53 5.85 6.35 6.82 6.75 8.00 7.81 8.43 5.73 5.96 6.55 6.89 6.80 8.00 7.95 8.57	5.57 5.84 6.41 6.85 6.76 5.75 8.00 7.90 8.52 8.69  5.53 5.85 6.35 6.82 6.75 8.00 7.81 8.43 8.61 5.73 5.96 6.55 6.89 6.80 8.00 7.95 8.57 8.73	5.57 5.84 6.41 6.85 6.76 5.75 8.00 7.90 8.52 8.69 10.10 5.53 5.85 6.35 6.82 6.75 8.00 7.81 8.43 8.61 5.73 5.96 6.55 6.89 6.80 8.00 7.95 8.57 8.73	5.57 5.84 6.41 6.85 6.76 5.75 8.00 7.90 8.52 8.69 10.10 8.20 5.53 5.85 6.35 6.82 6.75 8.00 7.81 8.43 8.61 5.73 5.96 6.55 6.89 6.80 8.00 7.95 8.57 8.73	5.57 5.84 6.41 6.85 6.76 5.75 8.00 7.90 8.52 8.69 10.10 8.20 10.73  5.53 5.85 6.35 6.82 6.75 8.00 7.81 8.43 8.61 5.73 5.96 6.55 6.89 6.80 8.00 7.95 8.57 8.73	5.57 5.84 6.41 6.85 6.76 5.75 8.00 7.90 8.52 8.69 10.10 8.20 10.73 10.48  5.53 5.85 6.35 6.82 6.75 8.00 7.81 8.43 8.61 5.73 5.96 6.55 6.89 6.80 8.00 7.95 8.57 8.73

NOTE: Weekly data for columns 1 through 11 are statement week averages. Data in column 7 are taken from Donoghue's Money Fund Report. Columns 12 and 13 are 1-day quotes for Friday and Thursday, respectively, following the end of the statement week. Column 13 is the Bond Buyer revenue index. Column 14 is the FNMA purchase yield, plus loan servicing fee, on 30-day mandatory delivery commitments on the Friday following the end of the statement week. Column 15 is the average contract rate on new commitments for fixed-rate mort-

gages (FRMs) with 80 percent loan-to-value ratios at a sample of savings and loans. Column 16 is the average initial contract rate on new commitments for one-year, adjustable-rate mortgages (ARMs) at S&Ls offering both FRMs and ARMs with the same number of discount points.

#### Money and Credit Aggregate Measures

Seasonally adjusted

MAY 18, 1987

	1	Mor	ney stock measu	res and liquid as		Bank credit	Domestic nonfinancial debt 2			
			nontran	sactions			total loans	U.S.		
Period	M1	M2		onents	M3	L	bna	government 2	other <sup>2</sup>	total
			in M2	in M3 only			investments1			
	1	2	3	4	5	6	7	8	9	10
PERCENT ANNUAL GROWTH:										
MMUALLY (DIV TO DIV)	i i	1	1	1			}	\		1
1984	5.4	7. 9	8.6	23.2	10.7	12.2	11-2	16.0	13.4	13.9
1985	12.1	8.8	7, 8	3, 4	7.7	8-5	10.2	15.2	12.9	13.5
1986	15, 3	8.9	6.9	8.3	8.8	8. 1	9.8	14.5	12.7	13.1
DARTERLY AVERAGE			, .						•	
IND UTR. 1986	15.5	9.4	7.5	6.0	8.7	7.1	4-9	11-6	9-8	10-2
RD QTR. 1986	16.5 17.0	10.6	8.6	5. 7 3. 4	9-6	8.0	10-6	14.5	11.7	12.3
TH QTE. 1986 IST QTE. 1987	13.0	9.2	6.6	7. 1	8.0 6.5	8. 2 6. 6	8-8 10-1	12.1 10.3	12.1 12.3	12.1
	13.0		1	<b>'- '</b>	0.5	0.0		10.3	12.5	**-0
IONTHLY 1986——APR.	14.4	11.5	10.6	6.9	10_6	7.7	2.9	9.6	10_7	10-4
HAY	21.1	10.7	7.4	-3.2	7.9	9.7	5.6	17.3	10.8	12.3
JUME	14.4	9.2	7.4	5.9	8. 5	6.3	5. ≥	19.3	9.9	12.1
JULY	16.4	11.6	10. 3	6.4	10.7	7.9	12.2	14.7	10_4	11.4
AUG.	18.4	11.0	8. 4	5.7	9. 9	8.5	14.8	8.8	14.7	13.3
SEPT.	10.7	7.9	7.0	11.7	8.7	8.5	12.7	11.5	13.0	12.6
OCT.	14.4	10.7	9.5	-6-8	7.2	7-7	3-6	9.4	10-1	9.9
NOV.	18.8	6-4	2- 2	6-4	6. 4	7.8	6.4	14.6	11.3	12.1
DBC.	30.5	10.6	3. 7	9. 1	10. 3	9-7	15.0	19.1	14-2	15.4
1987JAN.	11.7	9.5	8.7	7.3	9. 1	9.8	16. 1	8.6	14-2	12.8
PEB.	-0.7	-0.2	-0.1	7. 1	1. 2	2-6	0.9	4.6	9.0	8.0
MAR.	3.3	1.8	1.3	2-2	1.9	~2.7	3.8	3.9	9.1	7.9
APR. P	17.9	5.9	1.7	5. 2	5.8		11.9	6.1	10-5	9.5
CONTHLY LEVELS (\$BILLIONS)	730.5	2799.8	2069.3	689.1	3488.9	4140.9	2089-8	100	5030 O	7635 6
1986DEC. 1987JAN.	737.6	2822.0	2084.3	693.3	3515.3	4174.7	2118.3	1804.8 1817.8	5820.8 5889.5	7625.6
FEB.	737.2	2821.5	2084.2	697.4	3518.9	4183.9	2119.7	1824.7	5933.9	7707.2
MAR.	739.2	2825.7	2086.4	698.7	3524.4	4174.4	2126.2	1830.7	5978-9	7809.6
APR. P	750.2	2839.6	2089.4	701.7	3541.3		2147.2	1840.0	6031.2	7871.2
REELY LEVELS (\$BILLIONS)										
1987-APR. 6	740.0		1				]	J	J	1
13	742.3		1				1		1	1
20	756.7		1				1		ļ	1
27 P	758.1									
MAY 4 P	748.8					1				

<sup>1/</sup> ANNUAL RATES FOR BANK CHEDIT ARE ADJUSTED FOR A TRANSFER OF LOANS FROM CONTINENTAL ILLINOIS NATIONAL BANK TO THE FDIC BEGINNING SEPTEMBER 26, 1984.

<sup>2/</sup> DBST DATA ARE ON A MONTHLY AVERAGE BASIS, DERIVED BY AVERAGING BND-OF-MONTH LEVELS OF ADJACENT MONTHS, AND HAVE BERN ADJUSTED TO BENOVE DISCONTINUITIES.
P-PRELIMINARY

#### Components of Money Stock and Related Measures

Billions of dollars, seasonally adjusted unless otherwise noted

MAY 18, 1987

				Oversiation			Small		market	Large	To			Ch		
Period	Currency	Demand deposits	Other checkable deposits	Overnight RPs and Eurodollars NSA	MMDAs NSA	Savinga deposits	denomi- nation time deposits 1	general purpose, and broker/ dealer 2	inds, NSA Institu- tions only	denomi- nation time deposits <sup>3</sup>	Term RPs NSA	Term Eurodollars NSA	Savings bonds	Short- term Treasury securities	Commer- cial paper	Bankers accep- tances
	1	2	3	4	5	6	7	8	9	10	11	12	13	14	15	16
ABBUALLY (4TH QTR):						!										
1984 1985 1986	157.8 169.7 182.4	246.6 268.6 299.8	143.9 175.9 226.2	56.1 67.2 77.1	405.4 509.2 568.1	290.5 301.9 358.4	880.0 880.3 858.4	16 1. 7 17 6. 6 20 7. 2	57.7 64.7 84.3	413.6 433.3 446.2	65.3 63.0 80.8	81.7 77.6 79.4	73.9 78.9 89.7	267. 3 295. 7 290. 5	161.2 201.7 229.0	45.7 43.2 37.7
BONTHLY																
1986-APR. MAY JUNE	174.4 175.8 176.7	277-7 282-2 265-0	189.9 195.5 199.6	68.1 68.9 66.3	526.1 531.6 541.0	311.1 316.8 321.6	893.1 888.0 883.0	191.4 193.2 197.3	74-1 76-1 75-0	451.3 447.6 447.6	71.5 74.1 75.1	81.4 79.7 80.0	81.9 82.7 83.5	298.5 304.0 298.3	206.1 210.7 212.6	40.6 39.8 39.8
JULI Aug. Sept.	177-6 179-0 179-7	288.2 291.2 292.2	204.5 210.4 214.7	71_9 74.7 72.7	546-6 553-6 558-8	327.4 334.6 341.4	880.9 876.7 872.2	199.7 200.5 202.2	77.5 80.8 84.4	448.3 449.4 448.5	74.4 75.2 77.9	78.2 77.2 79.9	84.3 85.3 86.4	292.6 288.7 287.9	214.5 219.7 223.9	39.0 37.3 36.9
OCT. NOV. DBC.	181-2 182-4 183-5	293.4 297.8 308.3	220.4 225.9 232.3	77. 4 76. 7 77. 3	564.4 568.7 571.3	350. 4 358. 5 366. 2	864.7 857.1 853.3	206.9 207.1 207.6	84.5 84.4 84.1	445.7 445.9 447.0	78.0 82.4 82.0	76.6 78.4 83.2	87.7 89.8 91.7	286.7 292.2 292.5	228.4 228.4 230.2	37.7 38.0 37.5
1987-JAM. Peb. Har.	186-0 187-2 187-8	305. 1 300. 7 299. 1	240.1 242.7 245.5	83.8 79.8 77.2	574.2 570.6 570.3	376.7 387.2 396.4	851-2 847-6 845-3	209.0 210.7 211.6	84.0 84.7 84.9	449-6 448-0 450-0	80.6 83.2 82.1	86-2 89-9 91-4	92.7 93.5 94.3	289-2 292-5 276-2	239.7 239.8 239.5	37.8 39.3 40-0
APR. P	188.9	303.9	250.6	77. 1	565.3	406.2	842.6	211.8	63.1	454_6	87.6	88.3				
		]	<u> </u>	}												
									}							! !
														į		
		Į														
				}		}		}		}				}		}
	1							[		[				1		

<sup>1/</sup> INCLUDES RETAIL BEPURCHASE AGREEMENTS. ALL IRA AND REOGH ACCOUNTS AT COMMERCIAL BANKS AND THRIFT INSTITUTIONS ARE SUBTRACTED FROM SMALL TIME DEPOSITS.

<sup>2/</sup> EXCLUDES IRA AND KEOGH ACCOUNTS.

<sup>3/</sup> NET OF LARGE DENOMINATION TIME DEPOSITS HELD BY MONEY MARKET MUTUAL PONDS AND THRIFT INSTITUTIONS. P-PRELIMINARY

#### Net Changes in System Holdings of Securities<sup>1</sup>

Millions of dollars, not seasonally adjusted

May 18, 1987

Dd	Treasury bills		Treasury co	oupons net p	urchases³			Federal	Net change outright holdings	Net RPs			
Period	net change²	within 1-year	1-5	5-10	over 10	total	within 1-year	1-5	5-10	over 10	total	total <sup>5</sup>	Net nr
1980	-3,052	912	2,138	703	811	4,564	217	398	29	24	668	2,035	2,462
1981	5,337	294	1,702	393	379	2,768	133	360			494	8,491	684
1982	5,698	312	1,794	388	307	2,803	~~					8,312	1,461
1983	13,068	484	1,896	890	383	3,653						16,342	-5,44
1984	3,779	826	1,938	236	441	3,440						6,964	1,450
	14,596	1,349	2,185	358	293	4,185						18,619	3,00
1985	19,099	190	893	236	158	1,476			~-			20,178	10,03
1986	19,099	130	073	230	130	1,470						20,178	10,03
1986QTR. I	-2,821								~~			-2,861	<b>-3,</b> 58
11	7,585			~~								7,535	-35
111	4,668											4,577	4,04
IV	9,668	190	893	236	158	1,476						10,927	9,92
1987QTR. I	-2,714		-252			-252						-3,076	-14,25
1986Oct.	928											835	-3,49
Nov.	3,318	190	893	236	58	476						4,670	1,85
Dec.	5,422										•••	5,422	11,56
1987Jan.	414											304	-10,70
Feb.	-4,189		-252	~~		-252						-4,441	-4,72
Mar.	1,062											1,062	1,17
Apr.	3,573	1,232	3,642	914	669	6,457						9,993	15,80
	-704		-2			-2				~~		-707	6 611
Feb. 4	, , , , ,		-250			-250							-6,611
11		1										-3,788	92
18	I											-629	1,802
25	<del></del>												-5,252
Mar. 4												305	4,110
11												200	5,155
18	153											153	-5,445
25	168											168	-145
Apr. 1	348	465	1,244	290	196	2,195						2,542	-73
8												308	8,914
15	I	378	1,135	318	247	2,078						3,500	-5,341
22												1,276	6,616
29		389	1,263	307	227	2,186						2,338	1,915
May 6	1,427											1,427	975
may o												446	78
LEVELMay 13 (\$ billions)	105.8	18.4	41.2	16.5	23.9	100.1	2.4	3.7	1.3	.3	7.7	218.7	8.5

<sup>1</sup> Change from end of-period to end of period

<sup>2</sup> Outright transactions in market and with foreign accounts, and redemptions (-) in bill auctions

Outright transactions in market and with foreign accounts, and short term notes acquired in exchange for maturing bills. Excludes redemptions, maturity shifts, rollovers of maturing coupon issues, and direct Treasury borrowing from the System.

<sup>4</sup> Outright transactions in market and with foreign accounts only Excludes redemptions and maturity shifts

<sup>5</sup> In addition to the net purchase of securities, also reflects changes in System holdings of bankers' acceptances, direct Treasury borrowing from the System and redemptions (-) of agency and Treasury coupon issues

<sup>6</sup> Includes changes in RPs (+), matched sale purchase transactions (-), and matched purchase sale transactions (+)