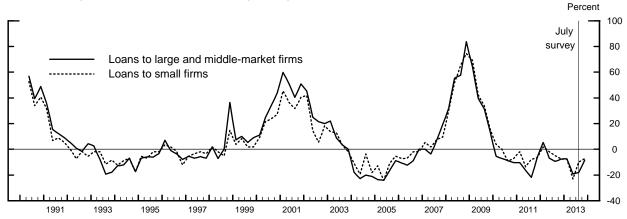
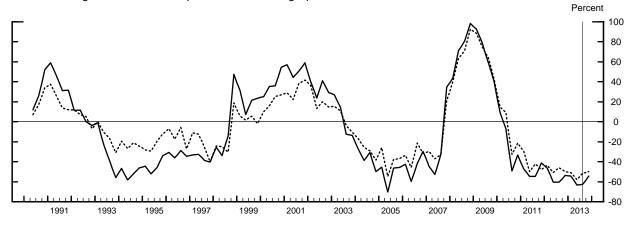
## Measures of Supply and Demand for Commercial and Industrial Loans, by Size of Firm Seeking Loan

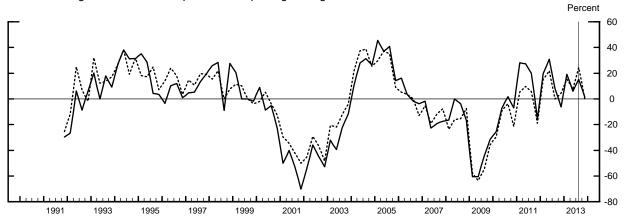
Net Percentage of Domestic Respondents Tightening Standards for Commercial and Industrial Loans



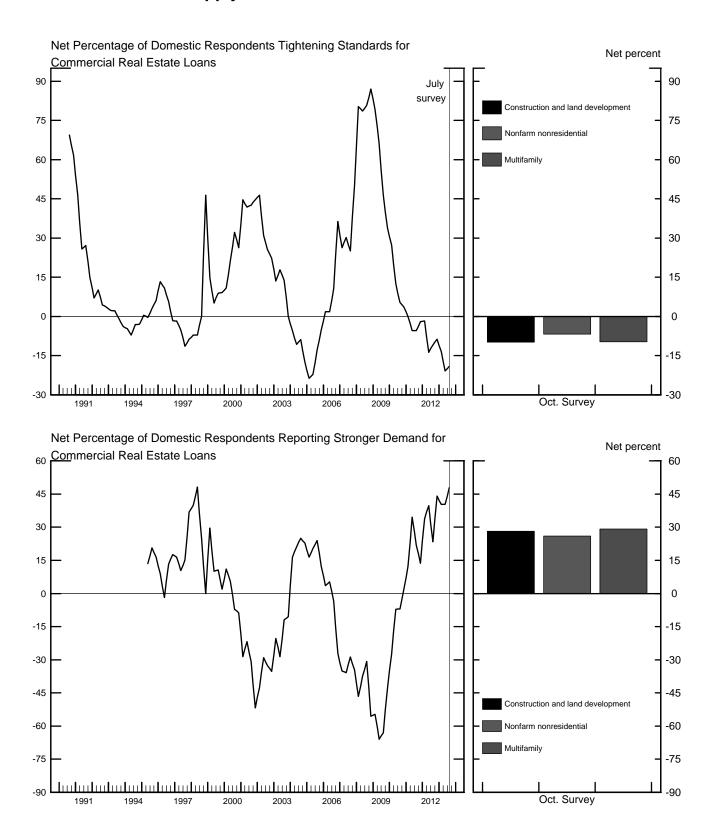
Net Percentage of Domestic Respondents Increasing Spreads of Loan Rates over Bank's Cost of Funds



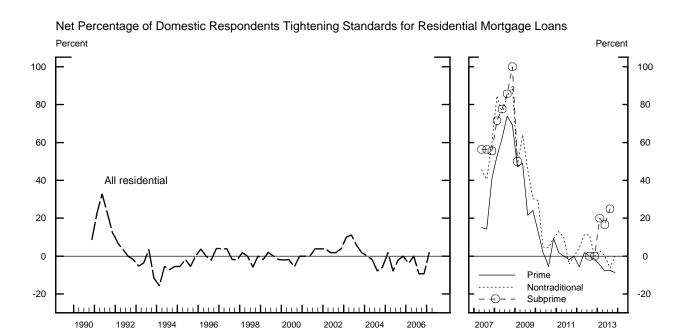
Net Percentage of Domestic Respondents Reporting Stronger Demand for Commercial and Industrial Loans



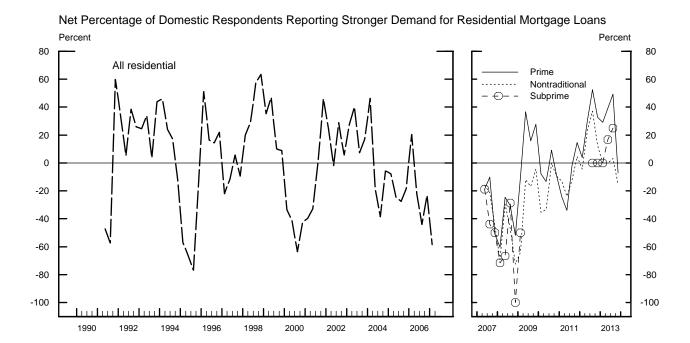
## Measures of Supply and Demand for Commercial Real Estate Loans



## Measures of Supply and Demand for Residential Mortgage Loans



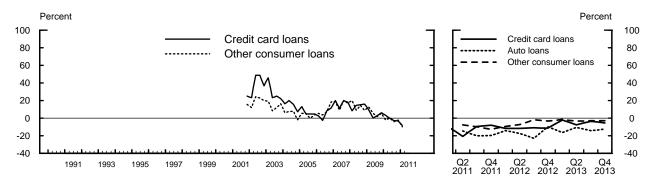
Note: For data starting in 2007:Q2, changes in standards for prime, nontraditional, and subprime mortgage loans are reported separately. Series are not reported when the number of respondents is three or fewer.



Note: For data starting in 2007:Q2, changes in demand for prime, nontraditional, and subprime mortgage loans are reported separately. Series are not reported when the number of respondents is three or fewer.

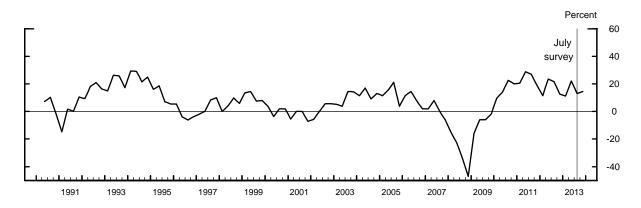
## **Measures of Supply and Demand for Consumer Loans**

Net Percentage of Domestic Respondents Tightening Standards for Consumer Loans

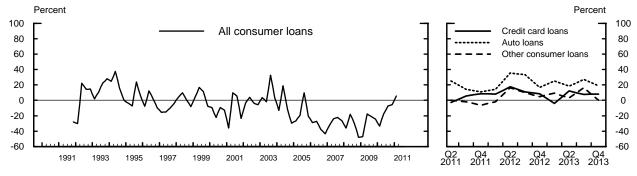


Note: For data starting in 2011:Q2, changes in standards for auto loans and consumer loans excluding credit card and auto loans are reported separately. In 2011:Q2 only, new and used auto loans are reported separately and equally weighted to calculate the auto loans series.

Net Percentage of Domestic Respondents Reporting Increased Willingness to Make Consumer Installment Loans



Net Percentage of Domestic Respondents Reporting Stronger Demand for Consumer Loans



Note: For data starting in 2011:Q2, changes in demand for credit card loans, auto loans, and consumer loans excluding credit card and auto loans are reported separately.